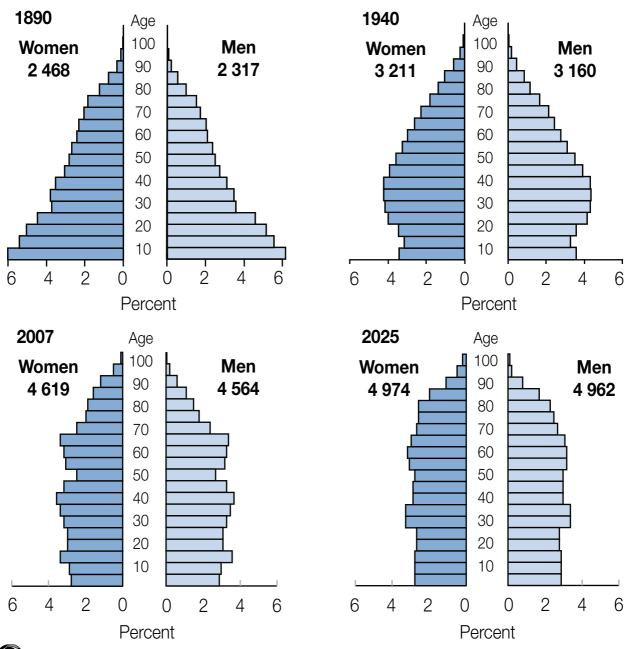
Population by age 1890, 1940, 2007 and projection for the year 2025

Numbers in thousands and percentage of total women and men

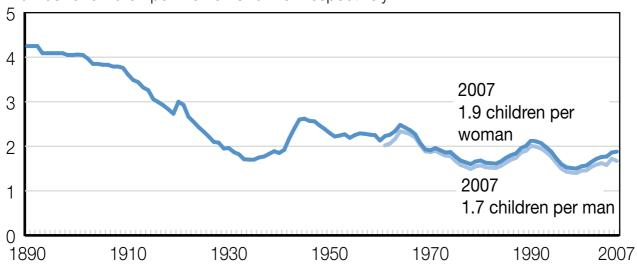


Source: Population statistics, Forecasting Institute, Statistics Sweden

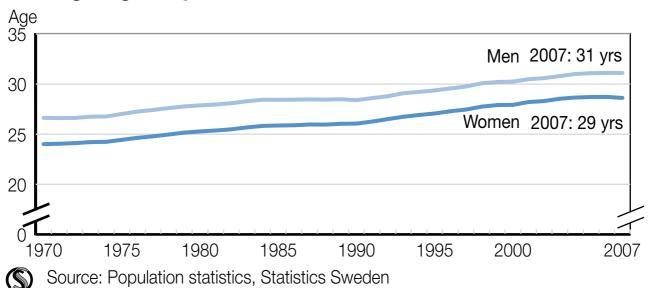
Total fertility rate 1890–2007

The average number of children born over one generation

Number of children per woman and men respectively



Average age of parent at birth of first child 1970–2007



Childless women and men by age 1970, 1985, 1995, 2005 and 2007

Proportion (%) in age group

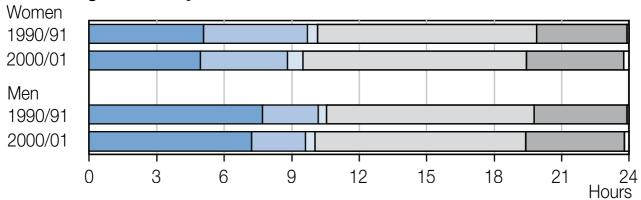
Age	1970		19	1985		1995			2005		2007	
	W	М	W	M		W	М		W	М	W	М
25	42	64	61	81		66	83		78	90	78	90
30	19	32	28	48		33	50		45	63	46	63
35	14	22	15	27		19	32		21	36	21	36
40	14	21	12	20		15	24		14	25	14	25

Source: The Total Population Register (TPR) maintained by Statistics Sweden.

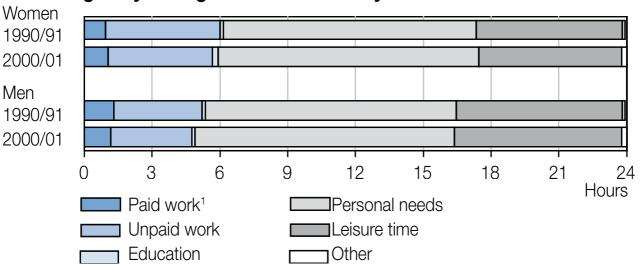
Time use for persons aged 20-64, 1990/91 and 2000/01

Hours and minutes

An average weekday



An average day during a weekend/holiday

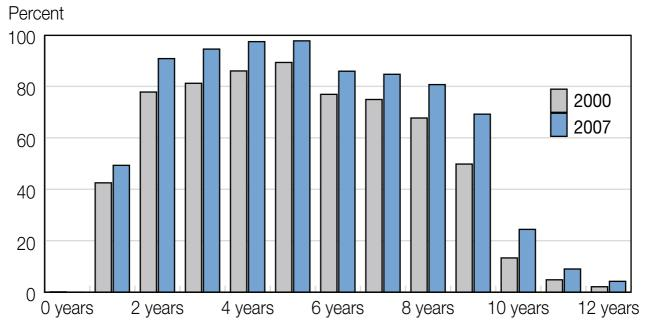


1 Including lunch and travel to and from work

Source: Time use study, Statistics Sweden

Children registered in preschool care and care of school-age children, by age, 2000 and 2007

Percentage of all children in the population



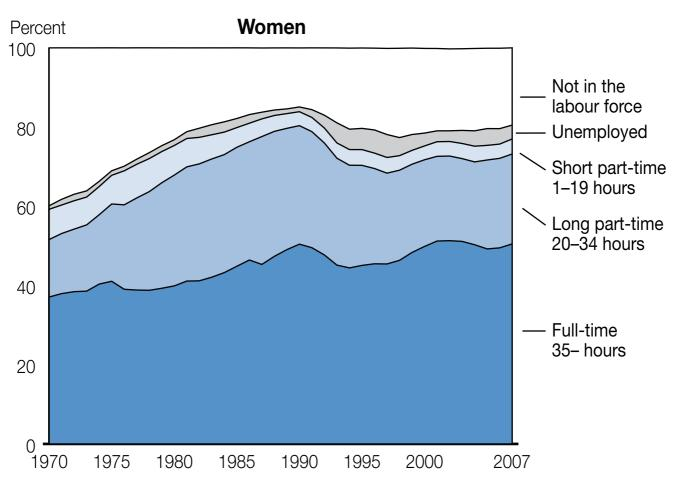


Source: National Agency for Education

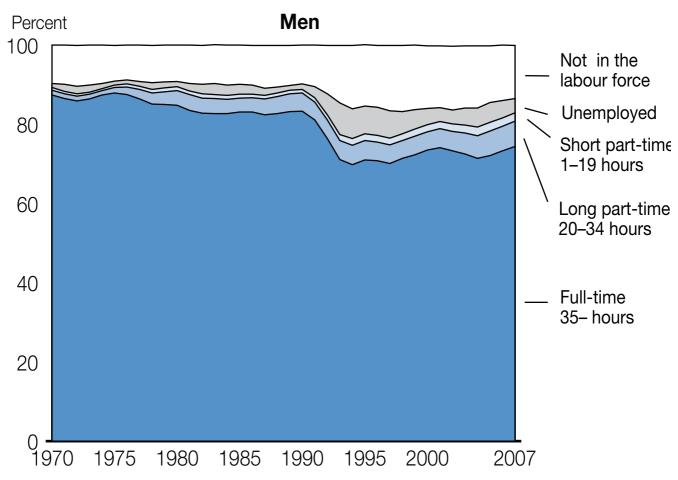
Children enrolled only in part-time group/pre-school class are not included. Parents' cooperatives and other pre-schools receiving support from municipalities are included.

From 1998, children aged 6 are usually in after school centres.

Women aged 20-64 by activity status and hours normally worked 1970-2007

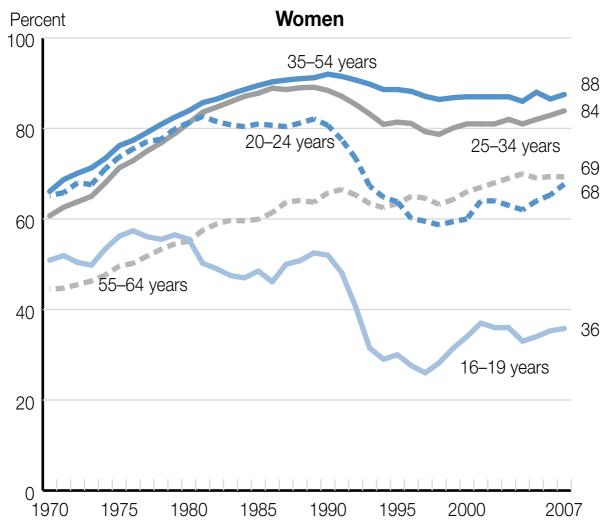


Men aged 20–64 by activity status and hours normally worked 1970–2007



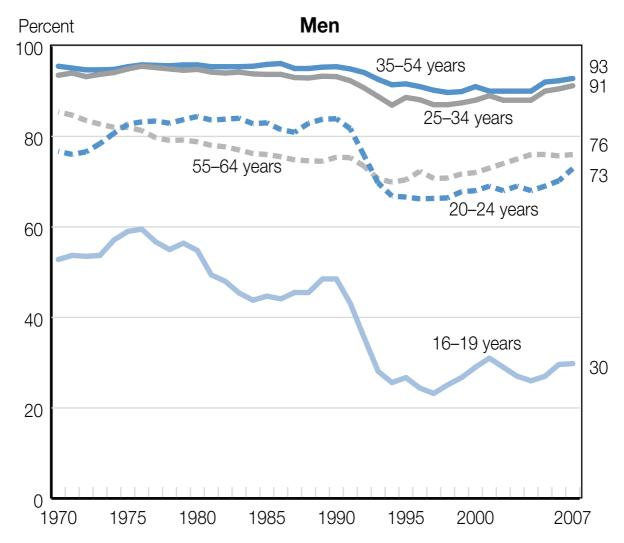
Economic activity rate among women by age 1970–2007

Proportion (%) of women in the labour force



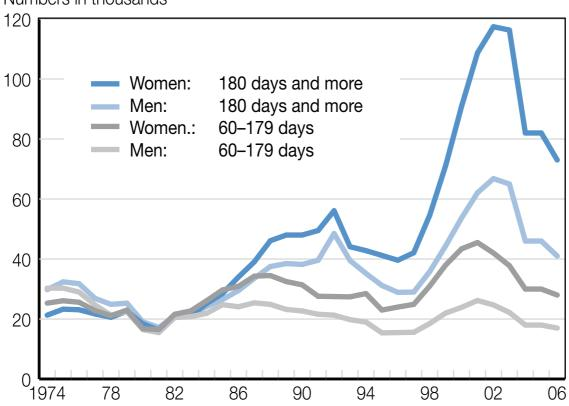
Economic activity rate among men by age 1970–2007

Proportion (%) of men in the labour force



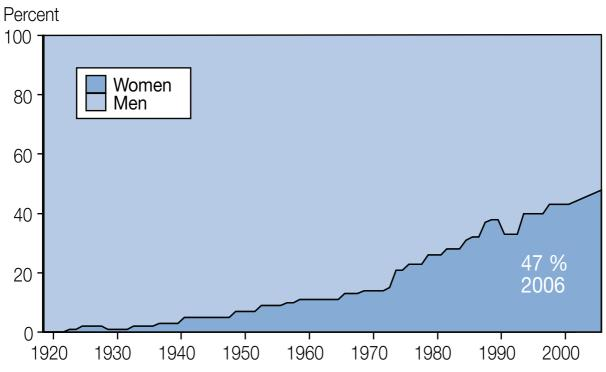
Ongoing cases of sickness benefit days in December 1974–2006

Numbers in thousands



Source: The Swedish Social Insurance Agency

Composition of Parliament 1919–2006



Source: Swedish Parliament, Secretariat of the Chamber